

CROSBY | **TEXTOR**

Summary Charts: Federal Election Day Poll 2013

7th September 2013

1



Summary Methodology

These findings are based on research conducted on 7th September 2013:

- > Telephone (CATI) survey; n=400 spread equally over <u>20 marginal seats</u>.
- > Bonner, Boothby, Brand, Brisbane, Corangamite, Deakin, Flynn, Forde, Gilmore, Greenway, Hasluck, Herbert, Hindmarsh, La Trobe, Moreton, Page, Petrie, Reid, Richmond and Werriwa, i.e. a focus in the key states of NSW and Queensland.
- > +/-4.9% maximum margin of error (at the 95% confidence level).
- > Otherwise representative of age, sex and area (using quotas and weighting).

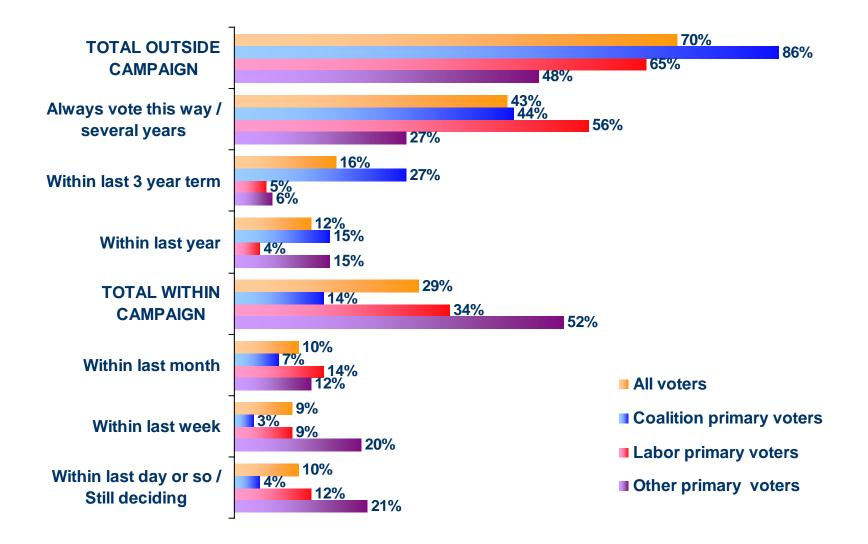
To determine the voting behaviours and influences in the campaign:

- > Voting intention on the day, including reported vote if already voted.
- > When decided upon vote choice and when voted.
- > The focus of voting drivers and motivations, e.g. leaders, candidates or policy.
- > Opinions of key figures and parties at the end of the campaign.
- Identification the most influential issue and policy areas.
- > Identification of the most influential and effective events and campaign activities.

N.B. As this poll covered only selected marginal electorates the result will not reflect that of the nationwide-wide election result.



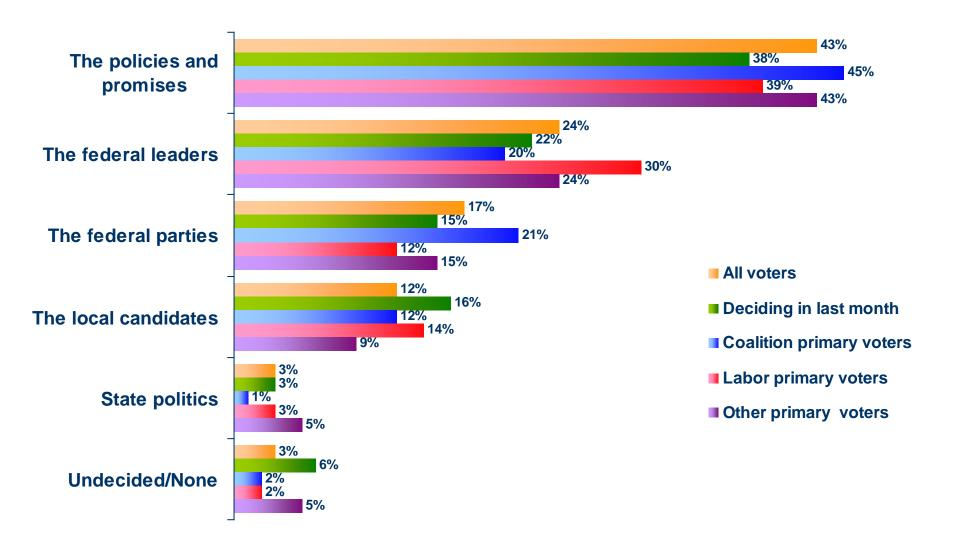
When Decided on Vote



Q10) Thinking about your first preference vote for [PARTY], when did you make up your mind to vote for them. Was it...?

Sep 2013

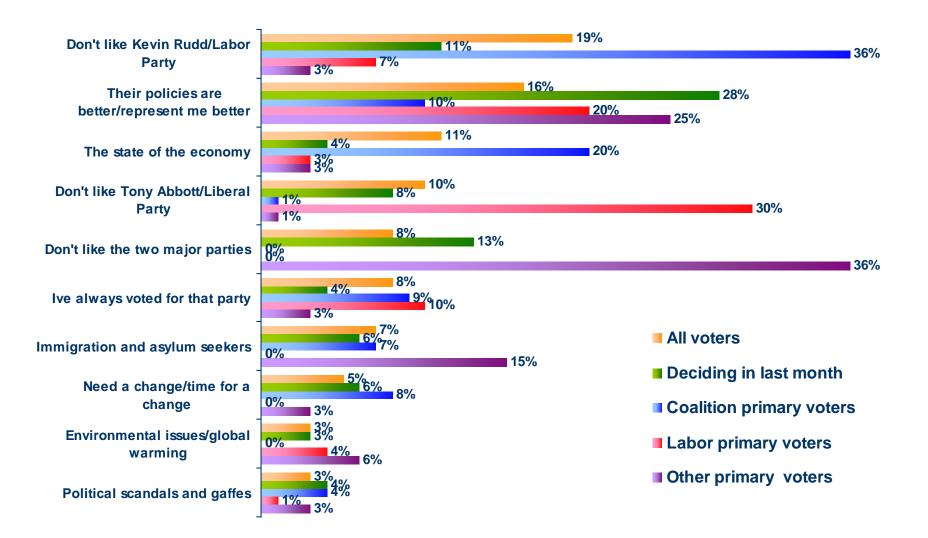
Voting Focus





Spontaneous Vote Influence (1)



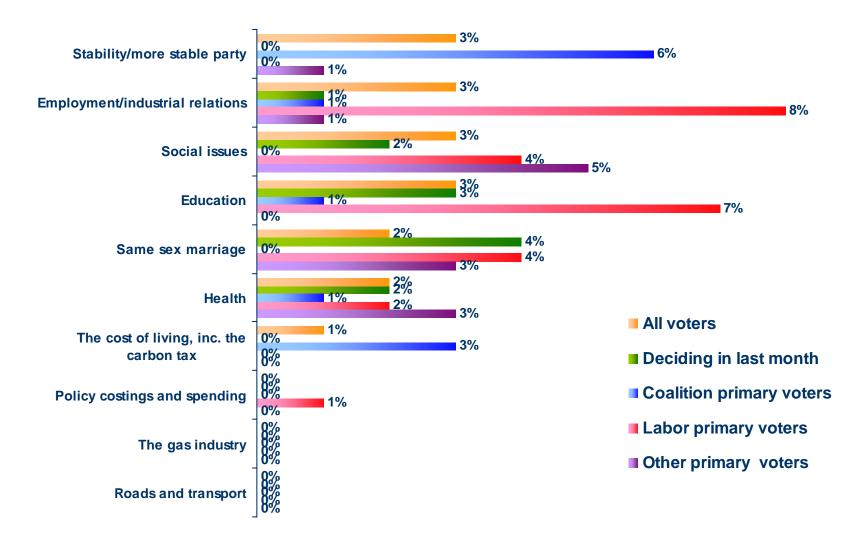


Sep 2013

Q13) Thinking about you first preference vote for [PARTY] this year, what is the reason or reasons that you are voting for them this time? N.B. More than one response allowed

Spontaneous Vote Influence (2)





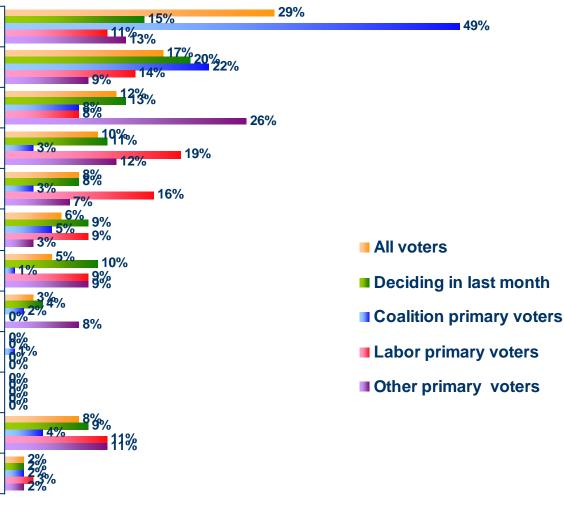
Sep 2013

Q13) Thinking about you first preference vote for [PARTY] this year, what is the reason or reasons that you are voting for them this time? N.B. More than one response allowed

Important Issues (Prompted)



The state of the economy Cost of living, inc. the Carbon Tax Immigration & asylum seekers Education Health **Policy costings & spending** Same sex marriage 1% **Political scandals & gaffes Roads & transport Gas industry Something else** Undecided/None





CROSBY | **TEXTOR**

Summary Charts: Federal Election Day Poll 2013

7th September 2013